Garbage Sorting Game



Is it:

*Garbage?

*Recycling?

*Compost?

*Special?

the canadian homes chooler.com

Instructions:

Print and cut out each card. Using cardstock will make the more durable. You can even laminate or cover the cards in clear shelf paper to keep them longer and reusable.

Using the long cards as the pile markers, encourage your child to think critically about which kind of waste each picture is: garbage, recycling, compost, or special.

- *Recycling: Glass, Metal, Cardboard and paper, and Plastics.
- *Compost: Food Scraps
- *Special: Electronics and Batteries
- *Garbage: Anything else.

If your community sorts their garbage differently, adapt this game as needed. I've included a few extra squares for you to glue additional clip art pictures to, if you want more options.


Happy learning!

Lisa Marie Fletcher thecanadianhomeschoolercom



© Copyright by Lisa Marie Fletcher 2015. All material and text are copyrighted property and should not be sold, posted, distributed or published elsewhere without express permission. Font is by Kimberly Gershwin Fonts - KG Lego House. Clip art is from clkercom

Garbage




For: Everything Else

Recycling



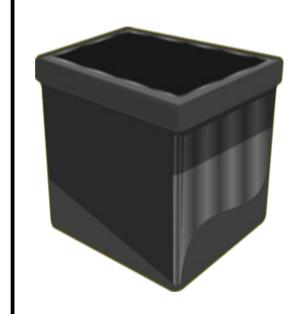
For: Paper Plastic Glass Metal

Compost



For: Food Scraps

Special



For: Electronics Batteries



